

FORTRON® 4184L4 - PPS

Description

Fortron 4184L4 is the strongest and toughest glass/mineral reinforced product available. It offers excellent heat resistance at high loads and good chemical resistance. The electrical properties are excellent and the product is inherently flame-retardant. This product also offers low creep resistance and good rigidity due to the mineral content. Applications made of this grade include electronic components (i.e. bobbins, connectors and solenoid valves).

Physical properties	Value	Unit	Test Standard
Density	1800	kg/m³	ISO 1183
Molding shrinkage, parallel	0.3	%	ISO 294-4, 2577
Molding shrinkage, normal	0.6	%	ISO 294-4, 2577
Water absorption, 23°C-sat	0.02	%	ISO 62

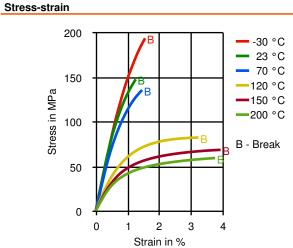
Mechanical properties	Value	Unit	Test Standard
Tensile modulus	16600	MPa	ISO 527-2/1A
Tensile stress at break, 5mm/min	165	MPa	ISO 527-2/1A
Tensile strain at break, 5mm/min	1.4	%	ISO 527-2/1A
Flexural modulus, 23°C	16200	MPa	ISO 178
Flexural stress at break	250	MPa	ISO 178
Charpy impact strength, 23°C	29	kJ/m²	ISO 179/1eU
Charpy impact strength, -30°C	29	kJ/m²	ISO 179/1eU
Charpy notched impact strength, 23°C	7	kJ/m²	ISO 179/1eA
Charpy notched impact strength, -30°C	7	kJ/m²	ISO 179/1eA
Izod impact notched, 23°C	7	kJ/m ²	ISO 180/1A
Izod impact notched, -30°C	7	kJ/m²	ISO 180/1A
Izod impact unnotched, 23°C	27	kJ/m²	ISO 180/1U
Izod impact unnotched, -30°C	27	kJ/m²	ISO 180/1U
Compressive modulus	16200	MPa	ISO 604
Rockwell hardness (M-Scale)	100	M-Scale	ISO 2039-2

Thermal properties	Value	Unit	Test Standard
Melting temperature, 10°C/min	280	°C	ISO 11357-1/-3
Glass transition temperature, 10°C/min	90	°C	ISO 11357-1,-2,-3
DTUL at 1.8 MPa	270	°C	ISO 75-1, -2
DTUL at 8.0 MPa	215	°C	ISO 75-1, -2
Coeff. of linear therm expansion, parallel	0.24	E-4/°C	ISO 11359-2
Coeff. of linear therm expansion, normal	0.32	E-4/°C	ISO 11359-2
Flammability @1.6mm nom. thickn.	V-0	class	UL 94
thickness tested (1.6)	1.5	mm	UL 94
Flammability at thickness h	V-0	class	UL 94
thickness tested (h)	0.75	mm	UL 94

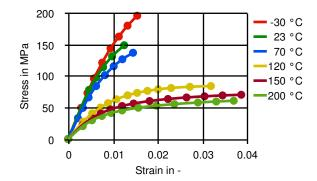
Electrical properties	Value	Unit	Test Standard
Relative permittivity, 1MHz	4.7	-	IEC 60250
Dissipation factor, 1MHz	20	E-4	IEC 60250
Volume resistivity	>1E13	Ohm*m	IEC 60093
Surface resistivity	>1E15	Ohm	IEC 60093
Electric strength	27	kV/mm	IEC 60243-1
Rheological calculation properties	Value	Unit	Test Standard
Spec. heat capacity melt	1600	J/(kg K)	Internal

FORTRON® 4184L4 - PPS

Diagrams

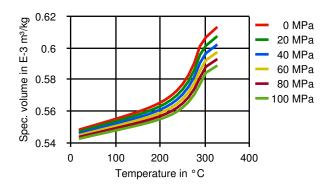


True Stress-strain



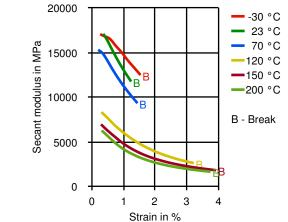
Moldflow Specific volume-temperature (pvT)

Secant modulus-strain



Typical injection moulding processing conditions

Pre Drying	Value	Unit	Test Standard
Necessary low maximum residual moisture content	0.02	%	-
Drying time	3 - 4	h	-
Drying temperature	130 - 140	°C	-
Temperature	Value	Unit	Test Standard
Hopper temperature	20 - 30	°C	-
Feeding zone temperature	60 - 80	°C	-
Zone1 temperature	290 - 300	°C	-
Zone2 temperature	310 - 320	°C	-
Zone3 temperature	330 - 340	°C	-
Zone4 temperature	330 - 340	°C	-
Nozzle temperature	310 - 330	°C	-
Melt temperature	330	°C	-
Mold temperature	140 - 160	°C	-
Hot runner temperature	330 - 340	°C	-
Pressure	Value	Unit	Test Standard
Back pressure max.	30	bar	-
Speed	Value	Unit	Test Standard
Injection speed	fast	-	-
Screw Speed	Value	Unit	Test Standard
Screw speed diameter, 25mm	120	RPM	_
Screw speed diameter, 40mm	75	RPM	-
Screw speed diameter, 55mm	50	RPM	_



FORTRON® 4184L4 - PPS				
Other	Value	Unit	Test Standard	
Specimen thickness (shrinkage)	3.18	mm	Internal	

Other text information

Pre-drying

FORTRON should in principle be predried. Because of the necessary low maximum residual moisture content the use of dry air dryers is recommended. The dew point should be $= -30^{\circ}$ C. The time between drying and processing should be as short as possible.

Longer pre-drying times/storage

For subsequent storage the material should be stored dry in the dryer until processed (<= 60 h).

Injection molding

On injection molding machines with 15-25 D long three-section screws, as are usual in the trade, the FORTRON is processable. A shut-off nozzle is preferred to a free-flow nozzle.

Melt temperature 320-340 degC Mold wall temperature at least 140 degC

A medium injection rate is normally preferred. All mold cavities must be effectively vented.

Characteristics

Special Characteristics		Delivery Form	
Flame retardant, Light stabilized, Platable		Pellets	
Product Categories		Additives	
Mineral/Glass reinforced		Release agent	
Processing		_	
Injection molding			
Contact Information			
Americas	Asia		Europe
8040 Dixie Highway	4560 Jinke Road		Am Unisys-Park 1
Florence, KY 41042 USA	Zhang Jiang Hi Tech Pa	ark	65843 Sulzbach, Germany
Product Information Service	Shanghai 201203 PRC		Product Information Service
t: +1-800-833-4882	Customer Service		t: +49-800-86427-531
t: +1-859-372-3244	t: +86 21 3861 9266		t: +49-(0)-69-45009-1011
Customer Service	f: +86 21 3861 9599		e: info-engineeredmaterials-eu@celanese.com
t: +1-800-526-4960 t: +1-859-372-3214	e: info-engineeredmater	rials-asia@celanese.cor	n

e: info-engineeredmaterials-am@celanese.com

General Disclaimer

NOTICE TO USERS: Values shown are based on testing of laboratory test specimens and represent data that fall within the standard range of properties for natural material. These values alone do not represent a sufficient basis for any part design and are not intended for use in establishing maximum, minimum, or ranges of values for specification purposes. Colorants or other additives may cause significant variations in data values. Properties of molded parts can be influenced by a wide variety of factors including, but not limited to, material selection, additives, part design, processing conditions and environmental exposure. Any determination of the suitability of a particular material and part design for any use contemplated by the users and the manner of such use is the sole responsibility of the users, who must assure themselves that the material as subsequently processed meets the needs of their particular product or use. To the best of our knowledge, the information contained in this publication should not be construed as a promise or guarantee of specific properties of such information. The information contained in this publication should not be construed as a promise or guarantee of specific properties of our products. It is the sole responsibility of the users to investigate whether any existing patents are infringed by the use of the materials mentioned in this publication.

FORTRON® 4184L4 - PPS

Moreover, there is a need to reduce human exposure to many materials to the lowest practical limits in view of possible adverse effects. To the extent that any hazards may have been mentioned in this publication, we neither suggest nor guarantee that such hazards are the only ones that exist. We recommend that persons intending to rely on any recommendation or to use any equipment, processing technique or material mentioned in this publication should satisfy themselves that they can meet all applicable safety and health standards. We strongly recommend that users seek and adhere to the manufacturer's current instructions for handling each material they use, and entrust the handling of such material to adequately trained personnel only. Please call the telephone numbers listed for additional technical information. Call Customer Services for the appropriate Materials Safety Data Sheets (MSDS) before attempting to process our products. The products mentioned herein are not intended for use in medical or dental implants.

Trademark

© 2014 Celanese or its affiliates. All rights reserved. (Published 27.July.2016). Celanese®, registered C-ball design and all other trademarks identified herein with ®, TM, SM, unless otherwise noted, are trademarks of Celanese or its affiliates. Fortron is a registered trademark of Fortron Industries LLC.